

Diagnostic Time-Lapse PTA- DW GOM Well

Oilfield Data Services, Inc.

- ✓ Oil & Gas Reservoir Testing and Evaluation
- ✓ Real-Time Pressure Transient Analysis
- ✓ Hydrocarbon Volume Determination
- ✓ Well(s) Performance Tracking

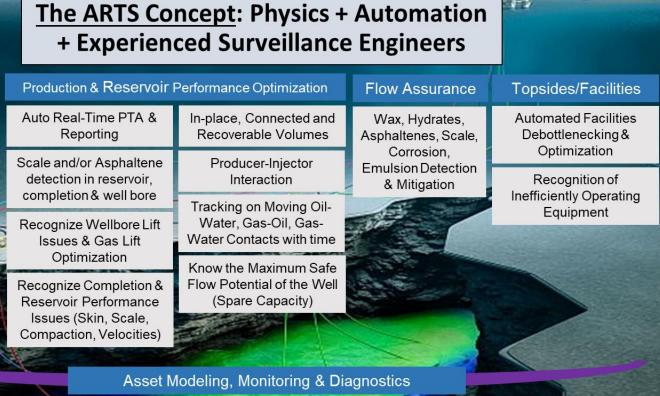
- ✓ Multiphase Rate & BHP Calculations
- Optimize Gas Lift / Oil Production Rates
- Life Of Well Surveillance/Analysis
- ✓ Automated PVT Calibration

+1 (713) 521 - 4571 | info@oilfielddataservices.com Visit: www.odsi-energy.com

Automated Real-Time Surveillance (ARTS)

Real-Time Reporting on Wells / Field KPI's





Raw sensor data

Photo credit: <u>www.energyglobalnews.com</u>

Data Communication Intermediate Data Repository

Real-Time Data Management



Real-Time Pressure Transient Analysis

Well(s) Performance Tracking

Multiphase Rate & BHP Calculations

Automated PVT Calibration



Digital Surveillance Tool – Automated Time-Lapse Real-Time PTA

- Recognized buildups, drawdowns and multi-rate tests
- Analyzes for elementary PTA parameters
- Outputs a PTA report and historic time-lapse PTA trend plots

Rates & PVT

3-Phase Rate

and BHP

Calculations

Flow meter

Validations

Automated PVT

Tuning &

Calibration

Water Cut and

GOR or Yield

Calculations

Hvdrocarbon Volume Determination

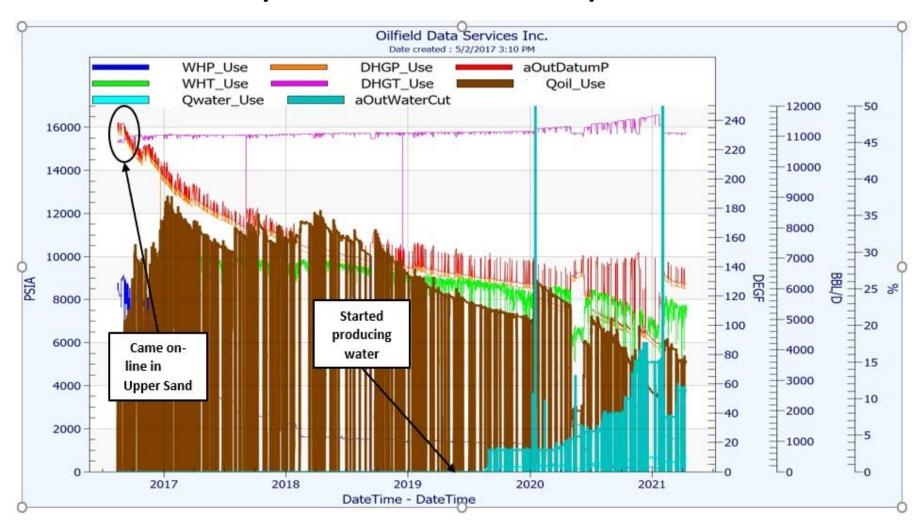
Optimize Gas Lift / Oil Production Rates

Life Of Well Surveillance/Analysis

Time-Lapse Auto PTA – Production History



Deepwater GOM Oil Well Example



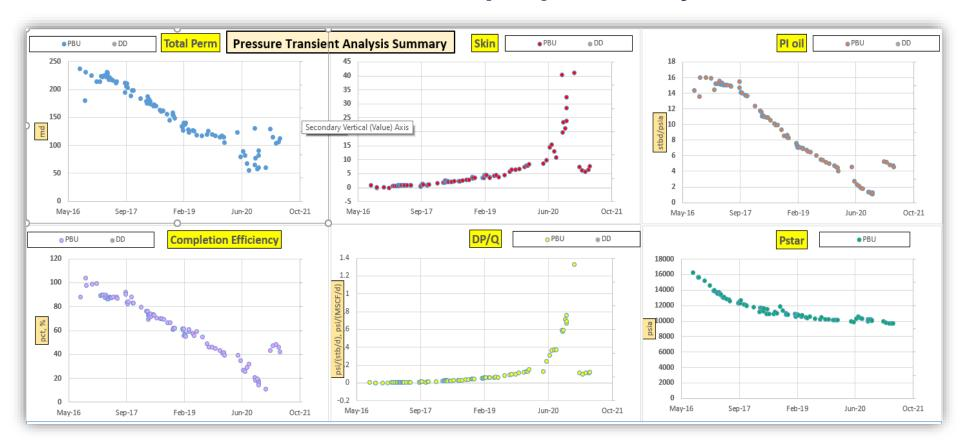
- Oil & Gas Reservoir Testing and Evaluation
- Real-Time Pressure Transient Analysis
- Hydrocarbon Volume Determination
- ✓ Well(s) Performance Tracking

- Multiphase Rate & BHP Calculations
- Optimize Gas Lift / Oil Production Rates
- Life Of Well Surveillance/Analysis
- Automated PVT Calibration



PTA Dashboard – Accreting Skin Example

What can a few simple plots tell you?



Oil & Gas Reservoir Testing and Evaluation

Real-Time Pressure Transient Analysis

Hvdrocarbon Volume Determination

[✓] Well(s) Performance Tracking

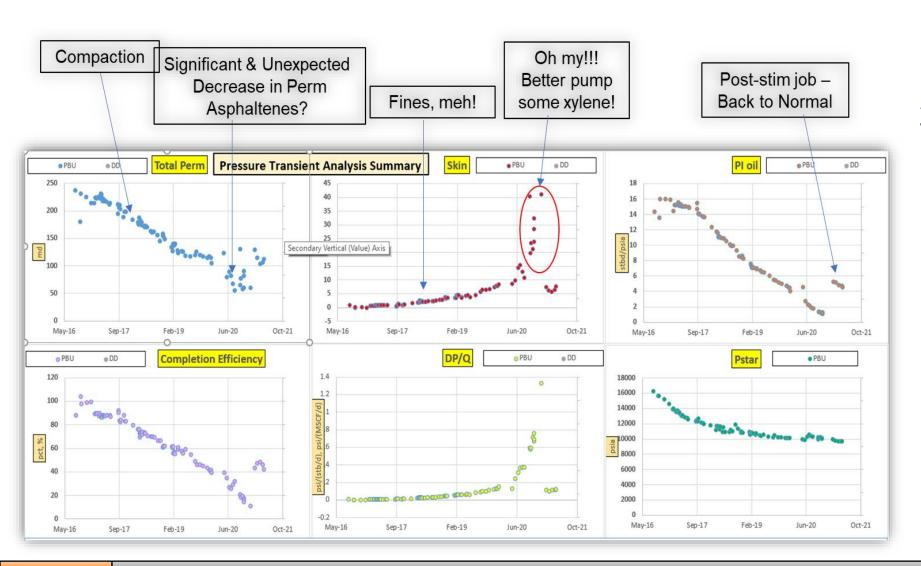
[✓] Multiphase Rate & BHP Calculations

Optimize Gas Lift / Oil Production Rates

[✓] Life Of Well Surveillance/Analysis

PTA Dashboard – Accreting Skin Example





Digital Surveillance Tool – Automated Time-Lapse Real-Time PTA

- The tool performed PTA consistently and tracked well's KPI's with time
- Once Scale and Asphaltene issues were recognized, the Operator performed a stimulation job and was able to improve PI by 300% and reduce skin from 40 to 5

Oil & Gas Reservoir Testing and Evaluation

Real-Time Pressure Transient Analysis

Hvdrocarbon Volume Determination

[✓] Well(s) Performance Tracking

Multiphase Rate & BHP Calculations

Optimize Gas Lift / Oil Production Rates

Life Of Well Surveillance/Analysis

Automated PVT Calibration